## DEVELOPMENT OF DEEP LEARNING-BASED MEDIA CONTENT RECOMMENDATION SYSTEM, DL-MCRS, FOR USER SATISFACTION

QI LUO $^*$ 

Abstract. The ever-growing quantity of audio-visual information accessible today may be effectively managed by recommender systems, which assist users in discovering new and interesting topics. An increasing number of customized suggestion apps have emerged on the World Wide Web in the last decade. Recommendation systems can't function without precise behaviour modelling of users. The conventional wisdom about friend suggestion algorithms leaves out crucial user data, leading to a misleading portrayal of their actions. The common understanding of friend suggestions is inaccurate because it disregards crucial user information. Hence, this paper proposes that the Deep Learning-Based Media Content Recommendation System (DL-MCRS) improves efficiency and user satisfaction by integrating huge multi-source heterogeneity data and building more precise user and item models on social media platforms. The suggested method uses the semantic personalized recommendation system (SPRS) to bridge the gap between high-level semantic information and low-level media properties. The suggested system uses domain ontology to customise video strategy outperforms the baseline methods concerning efficiency.

Key words: Deep Learning; Social Media; User; Recommendation System.

1. Introduction. Many limitations hinder the development of DL-MCRS that would improve customer happiness, which are systems suggesting media content using deep learning [1]. A key challenge is the need for large volumes of diverse, unique data to train effective deep learning models [2]. Getting such data is difficult and often accompanied by regulatory obstacles that respect consumer privacy as well as data protection [3]. Another big obstacle is ensuring transparency and understandability in deep learning models [4]. Additionally, recommendation system must adapt to changing user tastes in real time [5]. This requires a lot of computer power and complex algorithms to ensure it remains accurate and relevant [6]. Biased recommendations can negatively affect user experience and perpetuate stereotypes; hence, the biases within training datasets need to be addressed too [7]. To enhance customer participation and prevent echo chambers there should be a trade-off between personalized rules and accidental contents discovery[8]. Scalability, the ability to handle increasing numbers of users and content with no compromise on performance, is another important factor that needs consideration[9]. Finally, there are methodological and technical hurdles to clean when incorporating person feedback into the gadget to decorate pointers over the years [10]. Data management, model transparency, computational efficiency, bias mitigation, and user interaction are important components that ought to be carefully considered for DL-MCRS to acquire its full potential in enhancing person happiness via personalised content suggestions [11].

Improved customer delight has been a riding pressure in the back of the speedy evolution of DL-MCRS [12]. Methods inclusive of content material-based filtering, collaborative filtering, and hybrid methods are critical [13]. Both user-primarily based and object-based totally collaborative filtering leverage statistics from user interactions to predict what users will primarily based on their shared choices [14]. To offer hints which might be similar to what a user has loved, content material-based filtering takes into account the inherent characteristics of media content material, such genre, actors, or keywords [15]. To get around each technique's weaknesses, hybrid approaches integrate them to provide higher, extra tailor-made answers. With the proliferation of online resources like video streaming sites, social media, and news organizations, people's media consumption has skyrocketed in the modern digital age. Despite the vast amount of information, consumers often experience frustration and decreased engagement due to their inability to locate media that suits their interests. There are

<sup>\*</sup>School of Journalism and Communication, Hunan Mass Media Vocational Technical College, Changsha, Hunan, 410100, China. 1132

Development of Deep Learning-based Media Content Recommendation System, DL-MCRS, for User Satisfaction 1133

a lot of problems with the current recommendation systems, which are rule-based or depend on collaborative filtering. They provide recommendations that are either irrelevant or repetitious since they do not understand consumers' subtle preferences. Beyond that, these algorithms may not be able to adjust to the ever-shifting media environment or consumers' ever-changing preferences.

Acquiring complex styles in consumer behaviour and content attributes has been performed through the use of deep getting to know models RNNs and CNNs [16]. Some examples of CNN and RNN capabilities encompass CNN's ability to interpret visual content functions from movies and snap shots and RNN's superiority in managing sequential facts, which makes them well-acceptable to comprehending consumer interaction sequences across time. To similarly enhance advice accuracy, autoencoders and Variational autoencoders (VAEs) are employed to accumulate compact, latent representations of both users and objects.

Several boundaries nonetheless remain within the development of DL-MCRS, even with these advances. A major impediment is the bloodless-begin problem, which makes it hard to make suitable pointers for brand new customers or products with little interplay information. Since deep getting to know images necessitate effective computing assets and effective algorithms to manage big quantities of information, their scalability is another situation. Improving patron happiness fully requires ongoing innovation, the integration of varied statistics sources, and superior modelling tools to cope with those problems.

- By combining information from many sources, the suggested DL-MCRS tackles the problem of handling the abundance of audio-visual data. With this integration, people can learn more about the user's habits and preferences, which improves the quality of our recommendations.
- The DL-MCRS uses SPRS to fix the semantic gap between media attributes and high-level semantic information. Because of this, the system can improve user happiness by making tailored suggestions that are highly relevant to each user's interests and preferences.
- Experimental validation shows that the proposed DL-MCRS is more efficient than baseline approaches. Improved user satisfaction is the end result of the system's optimisation of resource utilisation and suggestion accuracy through the customisation of video recommendations based on domain ontology and user interactions.

Developing a Media Content Recommendation System (DL-MCRS) that Uses Deep Learning to Make Users Comfortable. Section III deals with the results of the DL-MCRS, a media content recommendation system that is based on deep learning. Section IV presents the findings and analysis, Section V follows with a discussion, and ends with a summary and some recommendations.

2. Literature Survey. As recommendation systems field expands, several approaches have come up to address the issue of personalized suggestions for media consumption. DL-MCRS happens to be one of such choices. The review gives an overview of current research done in DL-MCRS hence attention on how they have improved recommendation accuracy & user satisfaction.

Sharma et al. [17] make use of semantic personalised recommendation system (SPRS) which utilizes domain ontology together with user activity so as to recommend videos. Performance is measured using predicted ratings compared against actual ratings showing that there was an improvement in precision, recall, accuracy over standard metadata-based systems. This SLR conducted by Da'u, A. et al. [18] focuses on recommender systems (RSs) based on Deep Learning: including some useful findings by other authors regarding this topic. Autoencoder models are mostly used followed by CNNs and RNNs. The most popular datasets are MovieLens, as well as Amazon reviews. Measures of evaluation in this area include precision, RMSE. Da'u, A. et al., [19] use a tensor factorization (TF) machine for overall rating prediction, which implements aspect-based opinion mining (ABOM) with a multichannel deep convolutional neural network (MCNN) for aspect extraction as well as aspect-specific rating generation. When compared to the baseline approaches, the results reveal notable improved accuracy. Deep autoencoders are used by Shambour, Q. [20] to capture complex user-item associations to improve the accuracy of a multi-criteria recommender system (M-CRS). According to experiments carried out on Yahoo! Movies and TripAdvisor datasets, the algorithm outperforms state-of-the-art recommendation engines by producing more precise predictions. Khanal, S. S. et al., [21] give an overview of recommendation systems in e-learning (RS-E-L), which are classified into content-based, knowledge-based, collaborative filtering or hybrid systems. Components such as algorithms from machine learning methodologies; datasets; evaluation techniques represent some key areas presented under the taxonomy.

1134

## Qi Luo

Weijin Di [22] suggested constructing a personalized learning content Recommendation system based on a recommendation algorithm in English learning (CPLRS-EL-RA). At first, the Movielens-1M dataset is used for data collection. The next step is to begin pre-processing using the acquired data. The Generalized Moment Kalman Filter, or GMKF, is a tool used to pre-process data. The pre-processing output is fed into the feature extraction process using the Enhanced Synchro Extracting Wavelet Transform (ESWT) to extract the students' attitudes, connections, and entities. In the next step, the recommendation algorithm is given the extracted output. Listening, speaking, reading, and writing are the four areas of learning that the recommendation algorithm successfully categorizes. Using the Tiger Beetle Optimizer (TBO), the weight parameter of the Recommendation Algorithm may be optimized. Utilizing criteria such as accuracy, precision, recall, sensitivity, specificity, and calculation time, the efficiency of the suggested technique is evaluated after its activation in Python. When compared to other methods, such as PRSETR-CRNN, LCBCRS-CNN, and HRSC-ANN, the CPLRSEL-RA method achieves better accuracy (22.32%), sensitivity (27.32%), and recall (31.13%), sensitivity (24.43%), and recall (38.13%), respectively, for listening.

Manikandan and Kavitha [23] proposed the Harris Hawks Optimization, Cuckoo search and Deep Semantic Structure Model (DSSM) for content recommendation systems for e-learning. New optimization algorithms like the Enhanced Personalized Best Cuckoo Search Algorithm (EpBestCSA) and the Enhanced Harris Hawks Optimization Algorithm (EHHOA) are used in the suggested content recommendation system's semantic-aware hybrid feature optimizer to choose appropriate features that improve prediction accuracy. Another new algorithm, the DSSM, combines Artificial Neural Networks (ANN) and Convolutional Neural Networks (CNN). The suggested model beats competing recommendation systems regarding accuracy, recall, f-measure, and prediction precision, as shown in the experiments. The suggested technique is tested using ten-fold cross-validation.

Balakumar Muniandi et al. [24] recommended the Deep Learning Approach for Adaptive Content Recommendation Systems for Digital Marketing Platforms. Focusing on its application utilizing deep learning methods, this study investigates the function of adaptive content recommendation systems in digital marketing platforms. The paper explores the fundamentals, approaches, and difficulties of creating and implementing such systems. The author demonstrates the efficacy of deep learning methods in improving the accuracy of content recommendations and user engagement by doing a thorough literature and case study evaluation. The author discusses developments and improvements in the future.

Arnav Dubey et al. [25] presented the Digital Content Recommendation System through Facial Emotion Recognition. The paper's opening section introduces and briefly discusses various face emotion detection algorithms. A summary of the literature on these algorithms pertaining to music and movie recommendation systems follows. The paper's second section includes a discussion of the possible advantages of incorporating face expression detection into music and movie recommendation systems. Two of these are possible improvements to the user experience and the capacity to provide more tailored suggestions depending on the user's emotional condition. The paper's third section presents a look at the pros and cons of using face expression detection in music and movie recommendation systems. Concerns around privacy and ethical problems are among them, as are challenges with the algorithms' accuracy and trustworthiness.

Wenhua Liu [26] introduced the digital entertainment content recommendation algorithm for user behaviour analysis of an English learning social platform. This article learns about learners' preferences, habits, and past learning by collecting and analyzing their data, building learning models, and other relevant information. Afterwards, a collaborative filtering algorithm is employed to match students with peers who exhibit comparable interest preferences and learning styles, classify students into similar groups, make recommendations based on the choices and preferences of similar students, and ultimately provide students with the best learning materials. This article builds a full suite of social capabilities to encourage learners to connect and share information and provide individualized recommendations. The findings demonstrated that the proposed social platform for learning English was feasible and beneficial through study and testing with real user data. According to user feedback, learning results and communication between learners have been greatly enhanced by the platform's social features and individualized recommendations.

This summary helps understand ongoing studies and identify issues related to the subject matter. DL-MCRS's research findings prove its better performance over other content recommendation mechanisms making it an ultimate leader in this area when one needs personalized recommendations.

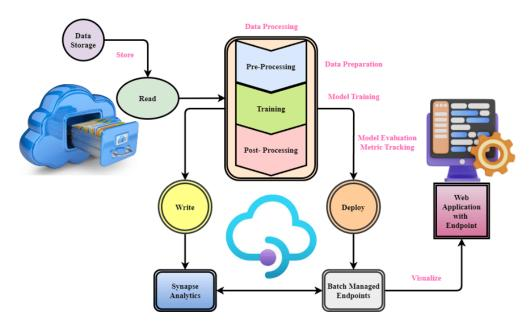


Fig. 3.1: Schematic of a content-based recommendation system

**3.** Proposed Method. Users wanting interesting and pertinent media have a tremendous hurdle in the digital era due to the enormous number of audiovisual information available online. Subpar user experiences are a common result of traditional recommendation algorithms' inability to properly understand user behavior. In this paper, present DL-MCRS, which uses heterogeneous multi-source data to improve efficiency and customer satisfaction. Incorporating a SPRS allows DL-MCRS to successfully synchronize high-level semantics with a small amount of media property. Given a user's past behaviors on social media, this novel method uses a domain ontology to provide personalized video suggestions.

A content-based suggestion system, like the one shown in the picture, uses artificial intelligence to provide unique suggestions for each user. In Figure 3.1, there's data storage, which is essentially a repository for all the pertinent information, including user profiles, item properties, and user-item interactions. Data Processing follows, which includes operations like cleansing, separating features, and conversion to get the data ready for training the model.

Algorithms learn correlations and trends between users and things based on content attributes through Model Training, which uses pre-processed data. The Model Assessment Metric Tracking is concerned with the performance of these models in terms of accuracy, recall and precision. These models are produced and then used on a real-time basis to provide recommendations based on customer inputs. While it remains an important part of this process, Synapse Analytics is an integrated analytics platform that stores, processes and deploys models. It supports scalable data processing for seamless integration of multiple data sources necessary for wide-ranging recommendation systems. The flow diagram helps stakeholders grasp the process behind building content-based recommendation system; from data collection to model deployment where we want end users to get individual suggestions which are effective as well as efficient.

$$Q_k^{(2)} = \left[Q_{k1}^{(2)}, Q_{k2}^{(2)}, \dots Q_{k(\frac{n-i_1+1}{2})}^{(2)}\right] + (m_1 - m_2)$$
(3.1)

By modifying its components according to the disparity between two criteria,  $m_1 - m_2$ , Equation (3.1) depicts the change of a vector  $Q_k^{(2)}$ . To be more precise, each member of the adjusted latent parameter vector for user,

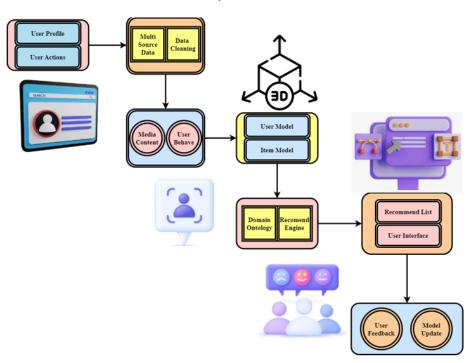


Fig. 3.2: Design of content-based system for recommendations

where  $Q_{k1}^{(2)}, Q_{k2}^{(2)}, ...Q_{k(\frac{n-i_1+1}{2})}^{(2)}$ .

$$d_{kj}^{(u)} = h \left( g_h \times Q_{k,j:j+h}^{(u-1)} \right) + c_u (e+q) + \left( w_q (1+p) \right)$$
(3.2)

For a user k at a certain layer u in a deep learning model, Equation (3.2) describes the calculation of a feature  $d_{kj}^{(u)}$ . Here, the convolution process that was done to the latent vector of features Q from the preceding layer u-1, capturing specific trends in user behavior, is denoted as  $g_h \times Q_{k,j;j+h}^{(u-1)}$ . The non-linear transformation is applied through the function h. The model may be fine-tuned using the extra parameters and bias terms introduced by  $c_u(e+q)$  and  $w_q(1+p)$ .

$$Q_v^{(p)} = \left[Q_{k2}^{(u)}, Q_{pu}(u), \dots Q_{w(\frac{n-2y+1}{2})}\right] - w_q(1+p)$$
(3.3)

The process of creating a vector  $Q_v^{(p)}$  by integrating different feature parts and modifying them with a bias term is illustrated by Equation (3.3). The aggregated vector of features for a person or object at a certain stage is represented by  $Q_{k2}^{(u)}$  The vector contains components that include multi-level features obtained from the deep learning layers, such as  $Q_{pu}(u)$  and  $Q_{w(\frac{n-z_y+1}{2})}$ , among others. To enhance the feature vector and effectively represent consumers' nuanced preferences, a regularization factor is introduced by  $w_q(1+p)$ .

Figure 3.2 shows the architecture of content-based recommendation system showing several levels and processes involved in providing personalized recommendations to the users by Service providers. Beginning at the User Interface Layer, user profiles and actions are collected and recorded here. Between the computer system and its users, it allows information sharing and feedback channels to be open. In addition to all this, the layer gets data from user actions and processes that involve cleaning up and integrating different sources qualitatively for better quality assurance. It finally cleanses the data further before moving it into another phase of analysis.

Feature extraction efforts of Feature Extraction layer focus media and user actions primarily. User behavior analysis emanates from records over interactions like preference or trends while media content analysis extracts contents like text as well as photos including metadata about them. Such aspects give their features to deeplearning Models whose categories include Item attributes/User preferences understanding models among others within them . Eventually, these models use those characteristics they have retrieved as input so that they may make personalized suggestions. A Semantic Customized Recommendations System uses domain ontology along with recommendation engines to generate personal recommendations based on individual preferences also ensuring that suggested items are most notionally similar ones with those that were chosen by a user.

$$T_k = \frac{f^{wk}}{\sum_{l=1}^U f_x w} + (w+q) \sim \frac{(qp+rt)}{e} d_s^z (p+q)$$
(3.4)

Equation (3.4) describes the process of calculating a parameter  $T_k$  that incorporates several weighted features together with a regularization factor. To ensure proportionate effect, the weighted characteristic  $T_k$  is normalized over the combined amount of all characteristic weights by adding them together. Adding  $(w+q) \sim \frac{(qp+rt)}{e}$  creates a complicated adjustment factor that combines recurring user activity  $d_s^z(p+q)$  with features of the media.

$$S_{v,j} = s_p + \omega \sum_{W \neq P}^{W} \cos(v, z) + (f_{pk} - s_t) \mp (d + e)$$
(3.5)

Equation (3.5) shows how to calculate a score  $S_{v,j}$  by taking into account different factors that impact the suggestion. The relevance score utilized for user content ranking in the (DL-MCRS) is denoted by  $s_p$ . The base score is added by cos(v, z), and the weighted cosine similarity measurements between vectors  $(f_{pk} - s_t)$  are integrated by d + e, which captures similarities in customer preferences and item characteristics.

$$s_{v,k} = F(s_{l,m}) = \sum_{l=0}^{P} j \times Qs_{(d_{j+k})} = g^{q+k}$$
(3.6)

The calculation of a score  $s_{(v,k)}$  for a user and a specific characteristic is illustrated in Equation (3.6), which relies on an aggregate function F applied to intermediary scores  $s_{(l,m)}$ . The last user feature score utilized to tailor content suggestions is denoted by  $Qs_{((d(j+k)))}$  in (DL-MCRS). Over a variety of characteristics, with weights j, the summation  $g^{(q+k)}$  aggregates scores with weights.

Profiles of users and suggestion content learning: In this stage, want to develop a model that is individual to each user so that may anticipate their interest in (multimedia) goods by analysing their past interactions with them. To provide content suggestions that are specific to the preferences of the target user, the learnt user profile structure is compared to item profiles, which reflect representative item attributes. Video recordings are a kind of media that is complicated. Many facts are communicated to us (by the writer) through many multimedia channels, especially the visual and auditory ones, while watch a film. Because are based on human-generated data and are believed to cover the information meaning of movies to a large extent, most movie recommendation systems currently use content-based filtering (CBF) or collaborative filtering (CF) models. These models rely on metadata, such as genre or the wisdom of the crowd, to make recommendations. Learning from multi-modal inputs (e.g., audio, visual, and metadata) and the data collected from multimedia material, on the other hand, might help us comprehend natural events in videos better by revealing links between different modalities.

The system begins with raw material from a video. The first step is to break the video down into its constituent frames. There is a single picture in the video sequence for every frame. It further divides each frame into smaller sections. To analyze visual material with more precision, these blocks are used as the building blocks for feature extraction. Vector representations that capture audio or visual input properties are called i-vectors. I-Vectors can condense the material into a compact representation. Features at the Block Level contain details like colours, textures, and other low-level visual attributes retrieved from each frame's frames. AlexNet, a CNN, is used to get in-depth features from the video clips. Examples of higher-level, abstract content features are item identification and scene comprehension. Aesthetic Visual Features (AVFs) evaluate the content's visual attractiveness by looking at colour harmony, picture composition, and other aesthetic aspects that could impact user choice. Summing up the characteristics extracted throughout time

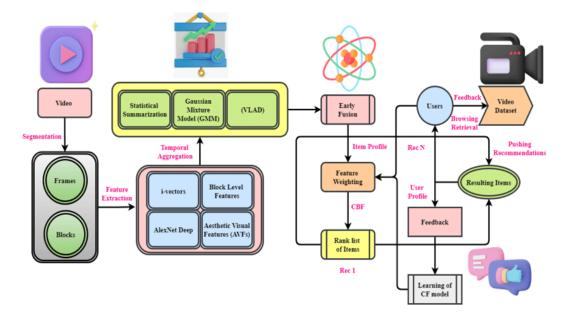


Fig. 3.3: Content based firltering collaboration

allows statistical summarization to capture the video's temporal dynamics. Some possible statistical metrics that depict the evolution of traits over time include variance, mean, and standard deviation. One probabilistic model that may be used to depict the distribution of video characteristics is GMM. Utilized mostly for contentbased clustering and pattern detection, it can model the intricate distribution of data. The Vector of Locally Aggregated Descriptors aims to combine SIFT descriptors and other locally pertinent features into a single, fixed-length vector. It may use this vector representation, which is more compact to represent the whole video or parts of it. After temporal aggregation, i-Vectors, block-level features, deep features, and AVFs are fused. An item profile that better represents the video content is the result of this fusion, which uses the best features of each kind. An item profile, a thorough video description, is created from the combined characteristics. In this profile, you can find all the attributes that have been retrieved and aggregated. These features will be used in the recommendation process. The content and the user's choices determine the relative relevance of other characteristics. It may fine-tune the recommendation process by using a weighting mechanism to prioritize some attributes over others. To provide content-based filtering, the system makes use of the item profile. In contrast to collaborative filtering, which utilizes data on user interactions, content-based filtering (CBF) makes recommendations based on the specifics of the material itself. The system gets a ranked list of items (Rec 1, Rec N) from the weighted features and content-based filtering. According to the characteristics of the material, these are the things that the user would find most interesting. Customers engage with the platform by perusing the suggested products and offering comments (likes, dislikes, viewing, skipping). This connection is vital to improving the recommendation process. If the system gets enough input, it can train and refine its collaborative filtering model. CF's recommendation system is based on user activity trends, such as how often others with similar preferences use it. The model considers this feedback loop to improve its ability to foretell users' preferences.

These unique traits of diverse feature sets cater to the varying information requirements of consumers in figure 3.3.

$$rsf(s,p) = \frac{\sum_{j(3.7)$$

The computation of a suggested score functional rsf(s, p), which integrates different elements to provide an ultimate score, is defined by Equation (3.7). An item's relevance to a user is measured by  $s_{(j,p)} - u_r$  within

the framework (DL-MCRS). The total of all the weighted disparities between user preferences  $(f_{(p,k)} - e_d)$  and an average user rating and between item features  $\sqrt{\alpha}j\forall_{k,p}$  and a feature bias  $s_{(p,i)} - e_f$  is captured.

$$tan(\partial, p) = \frac{\sum_{k}^{e} [f_{g+1}(p_w q_t)] + (W_q - z_{kl})}{\sqrt{\sum_{v \ge A}^{Q-P} (P_{v,j} - j_p)}}$$
(3.8)

The tangent operation, defined by Equation (3.8) as  $tan(\partial, p)$ , is used to calculate a score that is dependent on several user and object feature components. A transformation that is used to improve the accuracy of recommendations might be represented by  $f_{(g+1)}(p_wq_t)$ . The weighted features and biases are aggregated in the numerator  $W_q - z_k l$ , which captures the complicated interplay between various user preferences and item characteristics  $P_{v,j} - j_p$ .

$$sec(p,q) = \frac{v.pq}{(q) + 1(pq)} = \frac{\sum_{j+w}^{(st+p)}(s_{f+z})(e_s)}{\sqrt[q]{\sum_{j\times\forall}^p(q+1)}}$$
(3.9)

To improve the suggestions by taking into consideration certain user-item interactions, sec(p,q) might be defined in Equation (3.9). To ensure proportionality, the weighed product is normalized by a factor of adjustment and the first half  $\frac{v.pq}{(q)+1(pq)}$  is represented. The second portion, which is the total of weighted scores  $(s_{(f+z)})(e_s)$ , divided by a normalization term containing the sum of adjusted interactions, is expressed as  $\sum_{j \times \forall}^{p} (q+1)$ 

One solution to the problem of information overload is a recommendation system, which uses the user's interests, preferences, or past actions to sift through massive amounts of dynamically created content and extract meaningful pieces of information. Put another way, a system for recommendations can utilize a user's profile to determine the likelihood that would enjoy a certain item. These recommendation algorithms are useful for both businesses and consumers. When it comes to buying things online, these systems help customers save money on things like searching for information, choosing products, and making a final decision. Consequently, recommendation algorithms have become widely used on e-commerce platforms.

Helping people make better decisions through individualized recommendations increases their happiness. There are essentially two types of approaches used in recommendation systems to examine user preferences (Figure 3.4). One is filtering based on content, which uses product features like related keywords to narrow search results. One kind of product suggestion is the content-based (CB) method, which looks at the user's past purchases to determine what other items would enjoy. The basic idea behind content-based recommendation systems is as follows: first, take a look at what a user likes, figure out what features share, and add those preferences to their profile. Then, compare those features to the user's profile and suggest products that are very similar.

$$tan_{(u+1)} + (q, mp) = \frac{w}{q} + (e_{s+p}) + (p, q)$$
(3.10)

The sum of many weighted components is represented by the converted score  $tan_{((u+1))} + (q, mp)$ , which is computed using Equation (3.10). By dividing a weight w/q, the term ensures that the influence is balanced. A bias term derived from item and user attributes is introduced by adding  $e_{(s+p)}$ .

$$P_{(w+f)} + (u,t) = \sum_{j=0}^{p} qw_{(j+p)} + (x,p)$$
(3.11)

For the purpose of accuracy analysis, Equation (3.11) describes the weighted average  $P_{(w+f)} + (u, t)$  of characteristics. The sum of weighted features  $qw_{(j+p)}$  and a bias term x, p across a given range is represented by this equation.

$$\max_{(j,k)} = \frac{S_{mkl} \times (k+wp)(w-2q)}{n_{=0,1,2}} + (p.q)$$
(3.12)

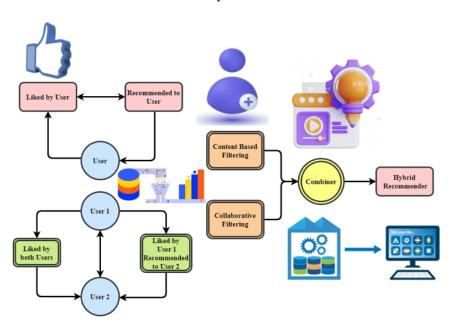


Fig. 3.4: Different types of filtering: content driven and cooperative

In user satisfaction analysis, Equation (3.12) is used to determine the greatest value  $max_{(j,k)}$ . Adjustments depending on item characteristics and system settings are introduced by (k + wp)(w - 2q), while  $S_m kl$  signifies a satisfaction metric that captures user input or engagement. A normalization factor that incorporates different degrees of user interaction might be represented as  $n_{(} = 0, 1, 2)$  when divided by this. In addition, the satisfaction measure may be fine-tuned by considering p, q as an interaction element between the parameters.

The overarching idea of RS is to leverage past interactions with material to determine and predict which items users will find interesting. Figure 3.5 shows the overall design of a standard RS. Likes, clicks, and ratings are examples of implicit feedback that users give the system when interacting with it. For example, if a user gives a new smartphone a high rating, she could be interesting in reading more articles on apps for mobile devices. Thus, using this information to deduce user interests is the fundamental notion of RS. The RS learns a model to anticipate the user's potential interest in new things based on their previous responses. As a further step, it rank the items based on how relevant to think will be to the user. At last, the user will be aggressively offered the things that rank higher. Depending on the domain of application, the ratings' semantic meaning might vary greatly. For example, most OSN employ binary values, whereas e-commerce websites and services that offer video on demand generally use discrete sets of ordered integers (like a 5-point rating scale).

$$z_{uk} = g(v, j | Q_p, w_{T-u}) = Q_k^{ku-p}$$
(3.13)

In the context of analysing computational efficiency the equation (13) explains a computational process  $z_u k$  that is governed by a function g. In this context, v and j are probably indices for users and items, respectively, while  $Q_p$  and  $w_{T-u}$  stand for certain feature vectors or matrices. The output  $Q_k^{ku-p}$ , which may stand for a latent feature.

$$z_{pu} = h(p,k) = d_f^{r+1} (w + p(1+q))$$
(3.14)

The scalable functional  $z_p u$  described by Equation (3.14) is used in scalability analysis and is defined by h. At this point, it is probable that p, k stand for indices or variables,  $d_f^{r+1}$  signifies a feature vector magnified. A phrase that might stand for a versatile adjustment factor is the weighted sum of the system parameters,

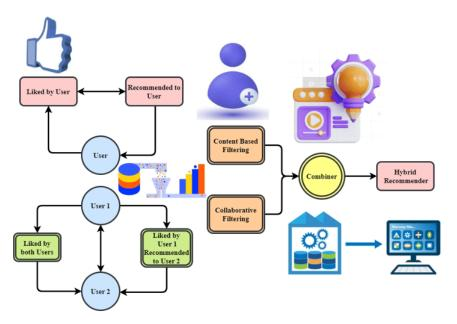


Fig. 3.5: Architecture of recommender system

denoted as w+p(1+q).

$$M = -\sum_{(v,j) \ni ZUZ}^{P} \left[ f_g p + (hj) F_{e+s} \right] + (Q_l P)$$
(3.15)

In personalization analysis, Equation (3.15) is used to describe a summing process M. It is possible that ZUZ represents individualized interactions between users and items, whereas v,j probably stand for user and item indices. Characteristics of items and user preferences are probably represented by  $f_g p, hj$ , and  $F_{e+s}$ .

By improving upon previous approaches, the suggested DL-MCRS brings recommendations technologies a long way. To provide more accurate and tailored material suggestions, DL-MCRS makes use of complex user and item mathematical models in conjunction with large amounts of data from several sources. To further improve user happiness, (SPRS) can be included to guarantee a smooth relationship between high-level semantic and media attributes. The efficacy of DL-MCRS is proven to be higher than baseline approaches in experiments, which confirms its potential to improve the user interface and completely transform the way users receive content suggestions.

4. Results and Discussion. The performance of the proposed DL-MCRS has been analyzed based on metrics accuracy, user satisfaction, computational efficiency, scalability, and personalized analysis compared to conventional recommendation methods such as SLR-RS [18], ABOM [19], and M-CRS [20].

In Figure 4.1, analysing the DL-MCRS accuracy in delivering applicable content to users is the principle emphasis of accuracy analysis for user pleasure. The capability of DL-MCRS to faithfully simulate user movements and forecast user alternatives is vital to its efficacy. Accuracy evaluates how properly the device can perceive applicable objects, while Recall examines how well it can recognise all applicable gadgets. For a nicelyrounded assessment of accuracy, the F1-Score a harmonic mean of Precision and Recall is beneficial. Using MAE, you will study the everyday discrepancy among predicted and actual consumer scores produces 99.4 percentage. The DL-MCRS is capable of draw close elaborate styles in consumer interactions and media content as it makes use of today's deep mastering images like CNNs and RNNs. Autoencoders and Variational Autoencoders (VAEs) improve recommendation accuracy by using getting to know efficient latent representations of customers and objects. By effectively integrating multi-source heterogeneous data, DL-MCRS produces extra

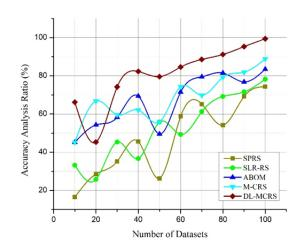


Fig. 4.1: Accuracy analysis

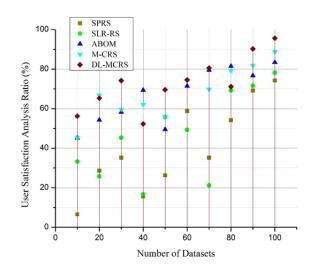


Fig. 4.2: User satisfaction analysis

accurate consumer and item images, leading to experimental evaluations that display its superior performance as compared to conventional advice systems. In addition, DL-MCRS's Semantic Personalised Recommendation System (SPRS) lets in for extra unique tips which are in keeping with consumer diversions via connecting highdegree semantic records with low-stage media attributes. With its multi-faceted accuracy analysis, DL-MCRS proves to be technically superior and has the capability to significantly enhance person happiness with the aid of handing over personalized content with pinpoint accuracy.

An evaluation of the DL-MCRS potential to satisfy its users' needs and choices is conducted as part of its person delight take an explore. Some essential indicators to recollect while assessing person happiness are engagement, reside length, click-via costs, and remarks rankings. In Figure 4.2, users find the encouraged cloth relevant and attractive if there's excessive user involvement and expanded live time. DL-MCRS uses state-of-the-art deep studying models to generate specific and tailor-made hints, which provides to user happiness. Combining CNNs and RNNs permits in-intensity exam of person moves and content material homes, guaranteeing that hints are noticeably relevant to user alternatives produces 95.7 percentage. Customers are

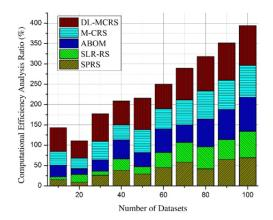


Fig. 4.3: Computational efficiency analysis

more satisfied due to the device's capacity to resolve frequent problems, like the cold-start problem, which takes place while there isn't sufficient data for proper hints for brand new users or matters. With the help of domain ontology and person records, DL-MCRS is able to unexpectedly alter to new users and gadgets even as maintaining the advice excellent true. According to empirical studies, DL-MCRS notably increases user pleasure metrics and exceeds traditional advice systems in terms of accuracy. With the device's capacity to offer entertaining and relevant media suggestions, users are more inclined to keep looking round and find out extra content.

In Figure 4.3, an efficient DL-MCRS is being advanced with the intention of increasing consumer satisfaction. Gathering records, cleaning it up, generating features, schooling the model, arising with tips, and subsequently evaluating it are all essential parts. Many measures are used to quantify computational performance, which includes schooling time, inference time, energy utilization, scalability, and aid utilisation. Tests towards both classic and modern-day images, as well as profiling equipment like TensorBoard and NVIDIA's Nsight Systems, permit for an assessment of overall performance. For example, at the same time as working with the MovieLens dataset, applying a Neural Collaborative Filtering (NCF) model requires optimising hyperparameters, tracking training periods, and creating low-latency inference pipelines. It is possible to identify bottlenecks by means of tracking resource usage and scalability below one of a kind masses. There is likewise an effort to reduce strength usage via investigating strategies like model quantization and trimming produces 98.3 percentage. The effects display how computational performance and recommendation first-class aren't mutually distinctive, and how optimised images appreciably boom both real-time overall performance and person happiness.

To guarantee consumer pride thru green and personalized recommendations at scale, it's far necessary to conduct a scalability evaluation whilst growing a DL-MCRS. In Figure 4.4, this necessitates monitoring the gadget's responsiveness to growing statistics masses and person counts. Capabilities for green model schooling, real-time inference performance, and statistics control are vital components. Data guidance techniques that are scalable can handle growing datasets without notably reducing overall performance. To determine how nicely a model can scale at some point of education, people study how a whole lot time and electricity it takes to use disbursed schooling methods and optimised hardware like GPUs and TPUs to train on bigger datasets. With the usage of strategies like caching, sharding, and model distillation, real-time inference scalability keeps advice latency low regardless of the number of users requesting the provider. Methods which includes vertical scaling, which makes use of more powerful hardware, and horizontal scaling, which entails adding greater processing nodes, are taken into consideration. These methods, while paired with ongoing monitoring and optimisation, assure that DL-MCRS can keep up its great overall performance and responsiveness, making customers happier whilst demand for will increase produces 94.5 percentage. To nicely manipulate the ever-increasing facts and consumer base, destiny improvement will centre on similarly optimising present scalable structures and learning emerging technology.

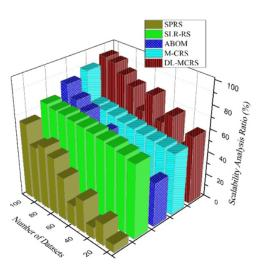


Fig. 4.4: Scalability analysis

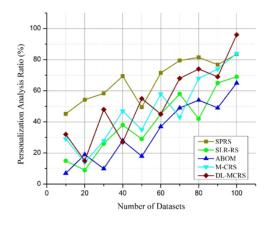


Fig. 4.5: Personalized analysis

In Figure 4.5, the creation of a DL-MCRS that aims to maximise user happiness relies heavily on personalisation analysis. This evaluation looks at how well the system uses complex algorithms to understand user behaviour and preferences to personalise content. The three main parts are selecting a model, extracting features, and user profiling. The process of user profiling entails collecting extensive information about user interactions, including ratings, watching history, and implicit feedback. Collaborative filtering, content-based filtering, or hybrid techniques are all examples of deep learning models that might benefit from feature extraction, which converts this raw data into useful inputs. To gauge how effectively the suggested material satisfies the user's interests, performance indicators including precision, recall, and mean reciprocal rank (MRR) are employed. To improve the accuracy of recommendations, advanced DL models recurrent neural networks and neural collaborative filtering record intricate interactions between users and items produces 96.7 percentage. By integrating real-time feedback and regularly retraining models, continuous learning processes are put in place to respond to developing consumer preferences. The optimal trade-off between customisation and computing efficiency is then optimised through experimental comparison of various models and methodologies. The study takes user diversity into account as well, making sure the system gives fair recommendations to all user categories. In the end, people want our recommendation algorithms to be as efficient and scalable as possible while still delivering highly relevant content that makes users happy and engaged. To further enhance personalisation capabilities, future work will investigate new deep learning architectures and integrate multi-modal data.

As a result, the paper's extensive research further establishes DL-MCRS as an important facilitator of individualised content distribution across different domains, demonstrating its superiority over conventional recommendation algorithms.

5. Conclusion. The suggested DL-MCRS solves a number of the problems with older recommendation structures. The DL-MCRS algorithm improves advice accuracy and person happiness via constructing greater correct and specific models of user behaviour and item attributes the usage of big-scale, multi-source heterogeneous statistics. Notable among these functions is the incorporation of a Semantic Personalised Recommendation System (SPRS), which correctly connects low-degree media residences to excessive-level semantic data. A greater personalised viewing revel in is made possible through the use of area ontology, which similarly improves the recommendation technique with the aid of coordinating video guidelines with user interests in line with their beyond interactions. The experimental results display that DL-MCRS is more efficient in processing and making content tips than baseline procedures, proving its superiority. The device's potential to manipulate sophisticated consumer statistics and media cloth highlights its capacity to revolutionise social media discovery and engagement. In addition to improving user happiness, DL-MCRS creates an extra dynamic and attractive media consumption environment via fixing problems the bloodless-start trouble and ensuring various content material is exposed. This method gives a stable foundation for similarly advancements in tailor-made media content material distribution and is therefore a first-rate soar ahead inside the records of recommendation systems.

## REFERENCES

- Wen, X. (2021). Using deep learning approach and IoT architecture to build the intelligent music recommendation system. Soft Computing, 25(4), 3087-3096.
- [2] Steck, H., Baltrunas, L., Elahi, E., Liang, D., Raimond, Y., & Basilico, J. (2021). Deep learning for recommender systems: A Netflix case study. AI Magazine, 42(3), 7-18.
- [3] Nassar, N., Jafar, A., & Rahhal, Y. (2020). A novel deep multi-criteria collaborative filtering model for recommendation system. *Knowledge-Based Systems*, 187, 104811.
- [4] Huang, L., Fu, M., Li, F., Qu, H., Liu, Y., & Chen, W. (2021). A deep reinforcement learning based long-term recommender system. *Knowledge-Based Systems*, 213, 106706.
- [5] Huang, H., Mu, J., Gong, N. Z., Li, Q., Liu, B., & Xu, M. (2021). Data poisoning attacks to deep learning based recommender systems. arXiv preprint arXiv:2101.02644.
- [6] Tahmasebi, H., Ravanmehr, R., & Mohamadrezaei, R. (2021). Social movie recommender system based on deep autoencoder network using Twitter data. Neural Computing and Applications, 33(5), 1607-1623.
- [7] Yi, S., & Liu, X. (2020). Machine learning based customer sentiment analysis for recommending shoppers, shops based on customers' review. Complex & Intelligent Systems, 6(3), 621-634.
- [8] Chiu, M. C., Huang, J. H., Gupta, S., & Akman, G. (2021). Developing a personalized recommendation system in a smart product service system based on unsupervised learning model. *Computers in Industry*, 128, 103421.
- [9] Deldjoo, Y., Schedl, M., Cremonesi, P., & Pasi, G. (2020). Recommender systems leveraging multimedia content. ACM Computing Surveys (CSUR), 53(5), 1-38.
- [10] Venkatesan, V. K., Ramakrishna, M. T., Batyuk, A., Barna, A., & Havrysh, B. (2023). High-Performance Artificial Intelligence Recommendation of Quality Research Papers Using Effective Collaborative Approach. Systems, 11(2), 81.
- [11] Afsar, M. M., Crump, T., & Far, B. (2022). Reinforcement learning based recommender systems: A survey. ACM Computing Surveys, 55(7), 1-38.
- [12] Koloveas, P., Chantzios, T., Alevizopoulou, S., Skiadopoulos, S., & Tryfonopoulos, C. (2021). intime: A machine learningbased framework for gathering and leveraging web data to cyber-threat intelligence. *Electronics*, 10(7), 818.
- [13] Roy, P. K., Chowdhary, S. S., & Bhatia, R. (2020). A Machine Learning approach for automation of Resume Recommendation system. Procedia Computer Science, 167, 2318-2327.
- [14] Xu, K., Zhou, H., Zheng, H., Zhu, M., & Xin, Q. (2024). Intelligent Classification and Personalized Recommendation of E-commerce Products Based on Machine Learning. arXiv preprint arXiv:2403.19345.
- [15] Ahmed, S. T., Kumar, V. V., & Kim, J. (2023). AITel: eHealth augmented-intelligence-based telemedicine resource recommendation framework for IoT devices in smart cities. IEEE Internet of Things Journal, 10(21), 18461-18468.
- [16] Dang, C. N., Moreno-García, M. N., & Prieta, F. D. L. (2021). An approach to integrating sentiment analysis into recommender systems. Sensors, 21(16), 5666.
- [17] Sharma, S., Rana, V., & Kumar, V. (2021). Deep learning based semantic personalized recommendation system. International Journal of Information Management Data Insights, 1(2), 100028.
- [18] 18) TR, M., Vinoth Kumar, V., & Lim, S. J. (2023). UsCoTc: Improved Collaborative Filtering (CFL) recommendation

methodology using user confidence, time context with impact factors for performance enhancement. PLoS One, 18(3), e0282904.

- [19] Da'u, A., Salim, N., Rabiu, I., & Osman, A. (2020). Recommendation system exploiting aspect-based opinion mining with deep learning method. *Information Sciences*, 512, 1279-1292.
- [20] 20) Anbazhagu, U. V., Niveditha, V. R., Bhat, C. R., Mahesh, T. R., & Swapna, B. (2024). High-performance technique for item recommendation in social networks using multiview clustering. INTERNATIONAL JOURNAL OF COMPUTERS COMMUNICATIONS & CONTROL, 19(1).
- [21] Khanal, S. S., Prasad, P. W. C., Alsadoon, A., & Maag, A. (2020). A systematic review: machine learning based recommendation systems for e-learning. Education and Information Technologies, 25(4), 2635-2664.
- [22] Ahmed, S. T., Kumar, V. V., Singh, K. K., Singh, A., Muthukumaran, V., & Gupta, D. (2022). 6G enabled federated learning for secure IoMT resource recommendation and propagation analysis. Computers and Electrical Engineering, 102, 108210.
   [23] Manikandan, N. K., & Kavitha, M. (2023). A content recommendation system for e-learning using enhanced Harris Hawks
- Optimization, Cuckoo search and DSSM. Journal of Intelligent & Fuzzy Systems, 44(5), 7305-7318.
  [24] Ramakrishna, M. T., Venkatesan, V. K., Bhardwaj, R., Bhatia, S., Rahmani, M. K. I., Lashari, S. A., & Alabdali, A. M. (2023). HCoF: Hybrid Collaborative Filtering Using Social and Semantic Suggestions for Friend Recommendation. Electronics, 12(6), 1365.
- [25] Dubey, A., Shingala, B., Panara, J. R., Desai, K., & Sahana, M. P. (2023). Digital Content Recommendation System through Facial Emotion Recognition. Int. J. Res. Appl. Sci. Eng. Technol, 11, 1272-1276.
- [26] Ahmed, S. T., Vinoth Kumar, V., Mahesh, T. R., Narasimha Prasad, L. V., Velmurugan, A. K., Muthukumaran, V., & Niveditha, V. R. (2024). FedOPT: federated learning-based heterogeneous resource recommendation and optimization for edge computing. Soft Computing, 1-12.

Edited by: Dhilip Kumar V

Special issue on: Unleashing the power of Edge AI for Scalable Image and Video Processing Received: Jul 9, 2024

Accepted: Sep 19, 2024